


CleverClamp system

Quick and flexible workholding



Clever clamping

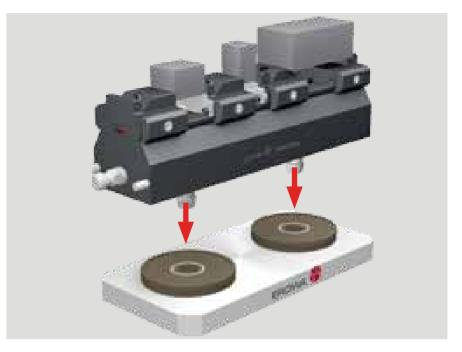
EROWA CleverClamp is the seamless, modular tooling system.

Easy to handle and versatile in use, the EROWA CleverClamp decrease your set up times while increasing machine running times.

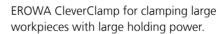




Enjoy the many benefits of EROWA's CleverClamp tooling system.
Thanks to the standardized EROWA UPC or MTS interface, CleverClamp workpiece carriers are quickly and accurately positioned on the machine and can be used universally.









Multiple clamping of identical or different workpieces on the same fixture.



Clamping of workpieces with minimal clamping height.

A wide selection of clamping elements and jaws holds any workpiece.



- Easy to use.
- Quick set-up of workpieces.
- Modular extensions.
- 5-side machining.
- Automatable.

Everything fits together and can be flexibly combined. CleverClamp holds any workpiece and adapts to any machine situation.





Very high holding power and minimal clamping height (3mm) are easily achieved with CleverClamp pull-down or linear stamping elements.



Use of height increasing elements for clamping workpieces with large diameter.



CleverClamp rails enable automatable single or multiple clamping directly on the MTS base plates.



Easily clamp different workpieces on one pallet using different clamping elements and increase the cycle time of your machine.



By custom reworking of soft clamping and stop jaws, the clamping possibilities are almost unlimited.



For 5-axis machining: Ensure optimal accessibility of the machine spindle to the workpiece by increasing height increases and serrated clamping elements.



Optimal accessibility for machining from 5 sides. Utilize one CleverClamp rail on our MTS or UPC pallets.



Multiple clamping on MTS or UPC pallets with one CleverClamp rail for improved accessibility to the workpiece. Automation enables additional machine running



Clamp many workpieces and make optimized use of the full working area of the machine: CleverClamp mounted on EROWA mineral casting tower.



With the CleverClamp QuickChuck 100 P, electrodes can be adapted to and machined on EROWA electrode holders with



Two CleverClamp rails in combination with pull-down elements allow safe clamping of oversized workpieces.



Automatable and usable throughout in the EROWA UPC and MTS tooling system.

Reliable base


The base rails are the backbone of the CleverClamp workpiece holding system. They can be used horizontally or vertically.

The suitable clamping elements can be placed quickly with the precise positioning grid.

Base rails offer plenty of room in the smallest space for flexible fastening of different workpiece shapes and sizes.



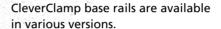
Very convenient – the integrated scale with 2mm gradation help in guick and repeatable positioning of the clamping elements during set-up.



Very clever – the scale protects the mounting holes from contamination.



Very precise – the dowel holes in a 50mm grid allow you to position the base rails guickly and accurately on the machine table.





- As a single rail for individual mounting on a machine, fixture, EROWA UPC or an MTS pallet, etc.



The height of the machining position can be varied on the base using the convenient raise module.

- With mounted couplings and automation coupling (option) for direct integration in the EROWA MTS tooling system.



- On EROWA UPC and MTS pallets.



Heavy fixtures can be handled easily with a crane. The CleverClamp base rails have holes on both sides to attach eye bolts.




THE FACTS

- Flexible clamping element carriers.
- Precise 2mm positioning grid.
- Fast mounting.
- Scale for fast positioning.
- Mounting of chucking spigots directly in the base rail.
- Minimal contamination.
- Directly automatable.



Faster setups

The convenient and elaborate selection of different stop and clamping elements hold workpieces flexibly and accurately in any desired position.



EFICIWA (A) CleverClamp

ment, depending on requirements.

Threadedk spindle mechanism for

the guick attachment of modules.

a suitable stop surface for every

in various versions and heights.

03 | Locking bolt

04 | Clamping jaw

clamping process.

05 | Support

Stop elements

The stop element is used in combination with a clamping element as a fixed jaw on the base rail. Available in widths of 48mm or 94mm and with different clamping surfaces as required.



Clamping elements

The clamping element holds the workpiece reliably and with great power. For multiple clamping, the clamping element also serves as stop element for further clamping.

Available in widths of 48mm or 94mm (stamping elements only) and with different clamping surfaces and jaws as required.

Clamping elements are available as pull-down and linear type elements.

Pull-down clamping elements



Clamping range: 0 - 4.1mm Clamping power: up to 28kN

- High holding forces.
- Powerful clamping also of large workpieces.
- With exchangeable jaws.

Linear clamping elements



Clamping range: 0 - 5mm Clamping power: up to 16kN

- Vise-like clamping.
- With exchangeable jaws.
- Process-reliable positioning of second mounting.
- Suitable for manufacture of custom form jaws.
- Secure hold with stamping technology.



Set-up and changeover in a few steps. Position and fasten stop element.



Position and fasten the clamping element Securely clamp the workpiece. based on the size of the workpiece.





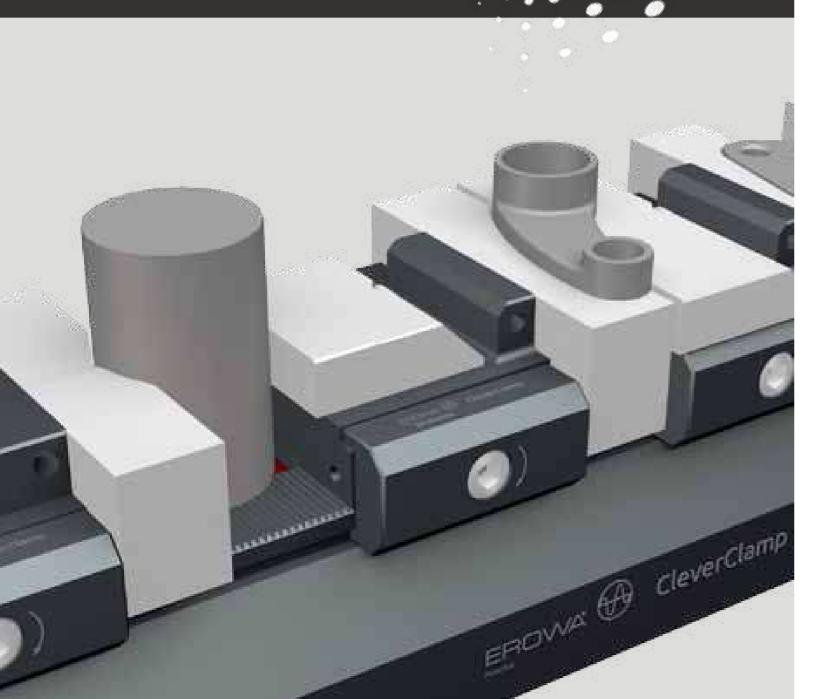
Ingenious screw spindle mechanism – only one screw accurately secures the elements. The toothing grid ensures reliable positioning.

- Quickly positioned and fastened.
- Quick change of workpieces.
- Easy cleaning of the elements.
- Powerful workholding.
- Single and multiple clamping.

Everything fits

Various types of clamping surfaces, additional clamping jaws and accessories make sure that each type of workpiece and material is mounted reliably.

Whether round, angled or irregular workpiece shapes – CleverClamp holds everything.



Select the appropriate properties of the clamping surface depending on the material and workpiece.



Smooth clamping and stop sides – ideal for clamping of workpieces with finished surfaces.



Clamping and stop sides with grip contour – ideal for clamping of raw material and workpieces with increased demands on holding power during machining.




Clamping and stop side with stamping contour - ideal for clamping of raw parts at minimal clamping height and irregular parts.





Ingenious stamping contour - The workpieces are held at 3mm minimal clamping height with up to 1.6 tons of holding power (linear element) form and friction locked. This achieves maximum holding forces.

The workpiece can be nearly finish-machined on 5 sides if necessary.



Various clamping and stop jaws for each requirement.



Soft jaws – for manufacturing jaws with contours as required.




- Large assortment.
- Clamping surface in different finishes.
- Machining with contour of your choice.

Clever technology to increase productivity

The CleverClamp workpiece is automatable throughout.
The proportion of productive machine

12






By setting up and adjusting the workpieces outside the machine, time is optimally used and cost is reduced.



The workpieces to be machined are palletized with CleverClamp and stored in the magazine of the handling unit. The EWISTM identification system provides a clear overview of magazine locations and pallets.



For setups with recurring workpieces: single part recognition with identification chip and the EROWA Manufacturing Control process control system.



With the EROWA Process Control System, the operator is always in control of all data of the manufacturing cell.




Integrated quality control - Intermediate and final inspections increase process reliability in production.



A highly efficient production cell for automating the manufacture of single parts and small batches. An EROWA linear robot loads two milling centers and one measuring machine in combination.

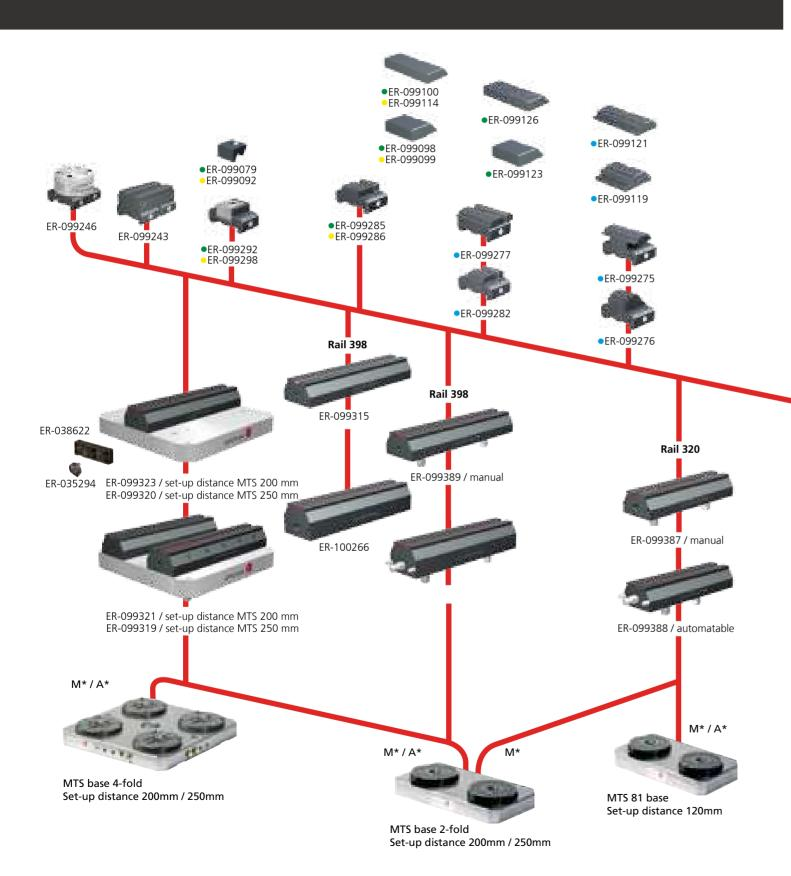
Simply ingenious: The CleverClamp base rail is directly automatable.

The robot places the workpiece carrier quickly and accurately on the machine.

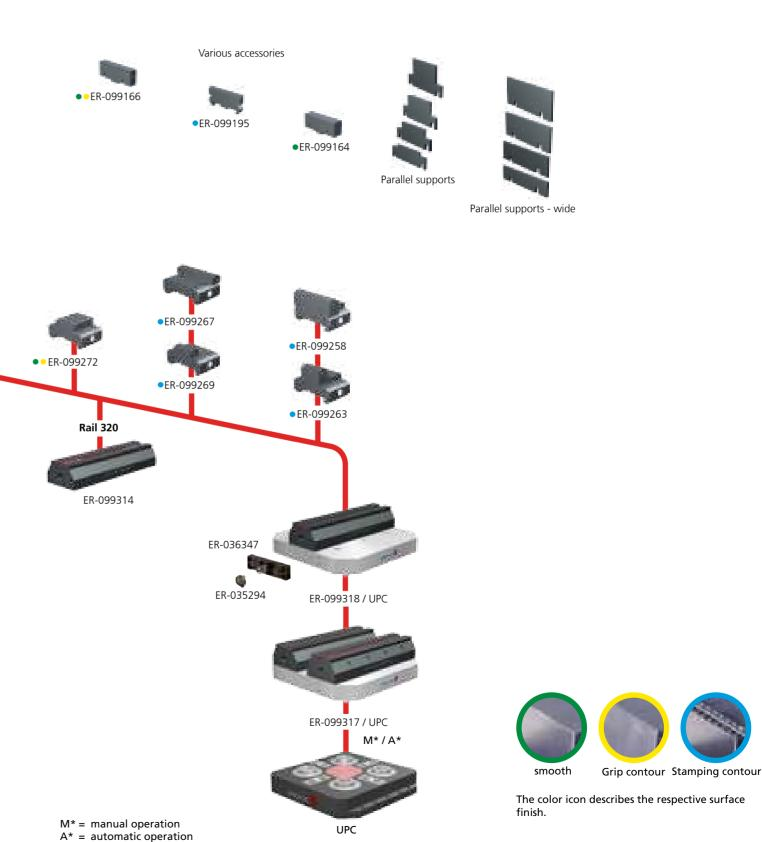


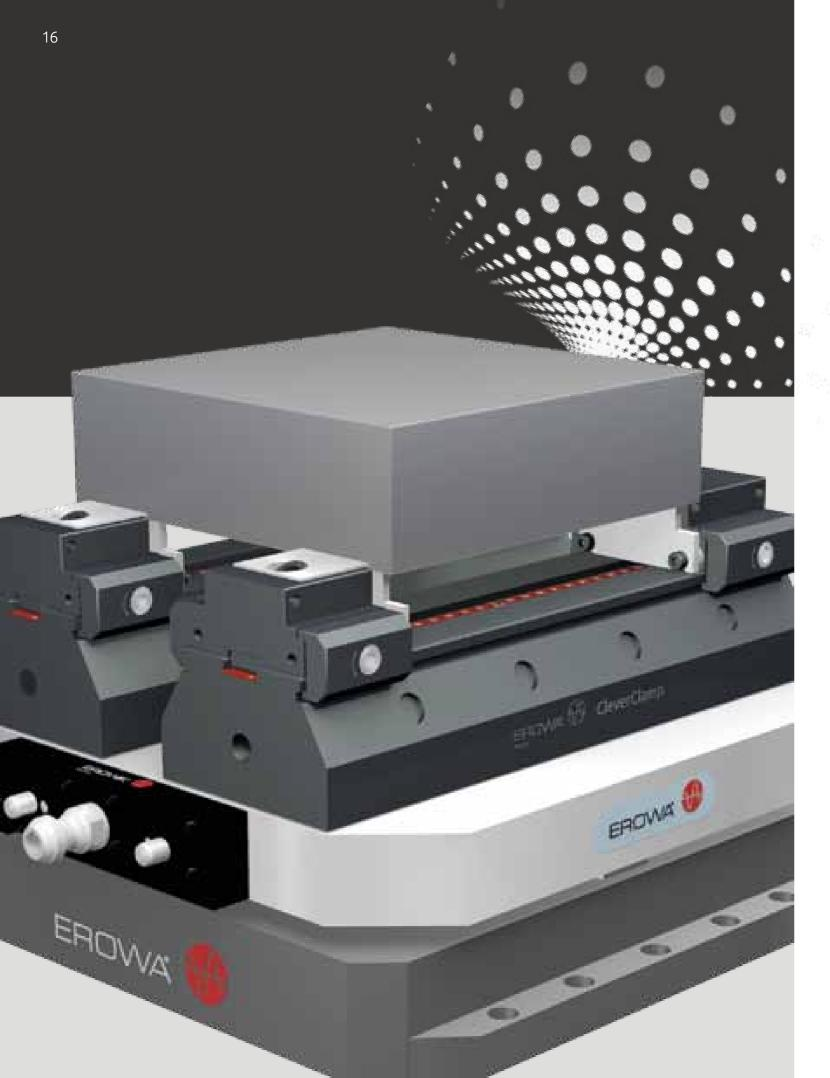
- Direct automation of CleverClamp.
- Use of peripheral and night time hours.
- Automated quality measurement.
- Chip identification for pallets and single parts.

The components



EROWA provides you with a full range of products everything fits together!





To make it easier for you to find your way about the fields of application for EROWA products, we use the following symbols in all our documents:



1. Manual operation



2. Operate with compressed air jet



3. Operate with manual valve



4. Operate with manual control unit



5. Operate with electropneumatic control unit



6. With central flushing clearance



7. Suited for submerged operation



8. Corrosion-resistant material



9. Suited for automatic operation



10. Handling with EROWA Robot gripper S



11. Handling with EROWA Combi gripper



12. Handling with EROWA Robot gripper 72



13. Handling with EROWA Robot gripper 115



14. Handling with EROWA Robot gripper 148



15. Handling with EROWA gripper RN PC 210



16. Handling with EROWA RCS gripper

CLEVERCLAMP WORKPIECE TOOLING SYSTEM

CleverClamp System Base		18
CleverClamp System Base rails N	ITS	20
CleverClamp System Base rails U	IPC	21
CleverClamp System Pull down o	clamping elements	22
CleverClamp System Linear clam	ping elements	22
CleverClamp System Stop eleme	ents	24
CleverClamp System Accessories	/ Parallel supports	26
CleverClamp System Accessories	;	30
CleverClamp System Operating	tools	34
CleverClamp System Spare parts	5	34



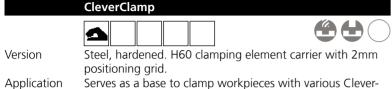






EROWA CleverClamp System

Rails



Clamp clamping and stop elements.

Mounting To mount on R50 grid plates, pallets, tombstones and

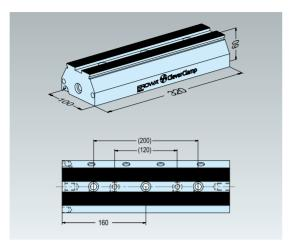
machine tables

ER-099314 Rail 320 H60

Accessories Clamping and stop elements, etc.

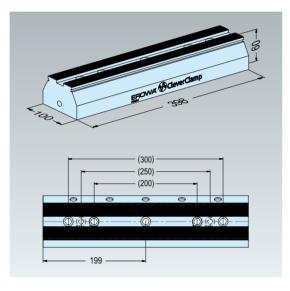
Important Can be used directly with a spigot on MTS, 200mm set-up

distance (M) or MTS81, 120mm set-up distance (A/M).

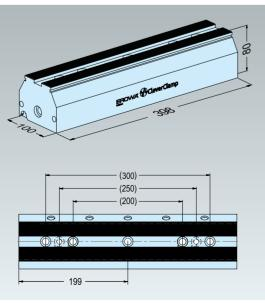


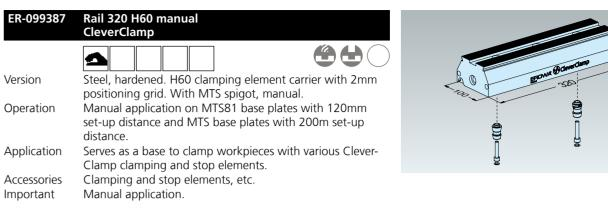
Version Steel, hardened. H60 clamping element carrier with 2mm positioning grid. Application Serves as a base to clamp workpieces with various Clever-Clamp clamping and stop elements. Mounting To fit on R50 grid plates, pallets, tombstones and machine tables. Accessories Important Can be used directly with a spigot on MTS, 200mm set-up

distance (M) or 250mm set-up distance (M).

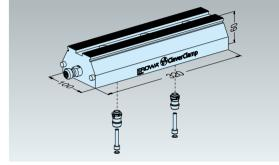




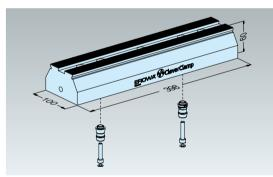




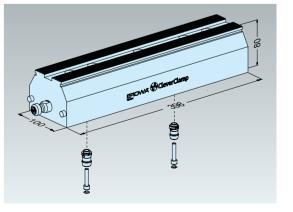









ER-099390	Rail 398 H80 automated CleverClamp
	auto auto
Version	Steel, hardened. H80 clamping element carrier with 2mm positioning grid. With MTS spigot, automatic, and Grip-
	perLink.
Operation	Automated application of MTS base plates with 200/250mm set-up distance.
Application	Serves as a base to clamp workpieces with various Clever- Clamp clamping and stop elements.
Accessories	Clamping and stop elements, etc.
Important	Automated application.



EROWA CleverClamp System

MTS Base rails

ER-099323 Base MTS 200 mono CleverClamp







Version

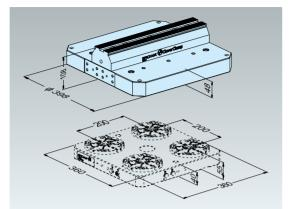
Combination of MTS aluminum pallet with 398 rail (MTS spigot set ER-041461 (M)/ ER-041464 (A)).

Optimal accessibility for 5-axis applications with single and Application

multiple fixtures. Accessories

Order separately: ER-041461 (M) / ER-041464 (A) or MTS

GripperLink Rapid ER-038622.



Base MTS 200 duo CleverClamp ER-099321





Combination of MTS aluminum pallet with two 298 rails (MTS spigot set ER-041461 (M) / ER-041464 (A)).

Optimal for multiple fixtures and for clamping big workpi-Application

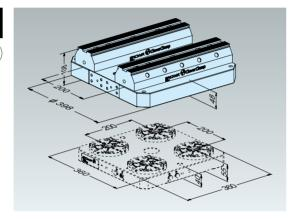
Accessories

Version

Accessories

Order separately: ER-041461 (M) / ER-041464 (A) or MTS

GripperLink Rapid ER-038622.



ER-099320 Base MTS 250 mono

CleverClamp



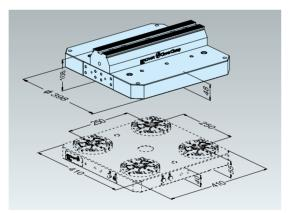




Combination of MTS aluminum pallet with 298 rail (MTS Version spigot set ER-041461 (M) / ER-041464 (A)).

Optimal accessibility for 5-axis applications with single and Application multiple fixtures.

Order separately: ER-041461 (M) / ER-041464 (A) with GripperLink Rapid ER-038622.



ER-099319 Base MTS 250 duo CleverClamp

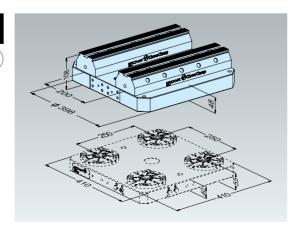




Combination of MTS aluminum with two 398 rails (MTS Version spigot set ER-041461 (M) / ER-041464 (A)).

Application Optimal for multiple fixtures and for clamping big work-

Order separately: ER-041461 (M) / ER-041464 (A) or MTS Accessories GripperLink Rapid ER-038622.



EROWA CleverClamp System

UPC Base rails

ER-099318 Base UPC mono CleverClamp auto 🗪

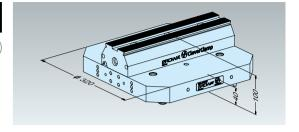
Version Combination of UPC aluminum pallet with 320 rail; centering segments and chucking spigots fitted. Z-Support hard.

Optimal accessibility for 5-axis applications with single and Application multiple fixtures.

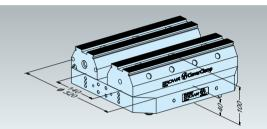
Order separately: GripperLink RCS / EWIS RAPID Accessories

ER-036347 for Automation.

ER-036347 for Automation.



ER-099317	Base UPC duo CleverClamp	
	△ auto △ ⊕ ⊕ ○	
Version	Combination of UPC aluminum pallet with two 320 rails; centering segments and chucking spigots fitted. Z-support hard.	
Application	Optimal for multiple fixtures and for clamping big work- pieces.	
Accessories	Order separately: GripperLink RCS / EWIS RAPID	





Clamping

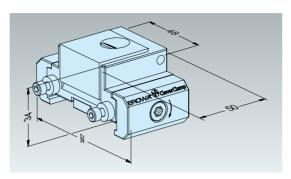
stroke

stroke

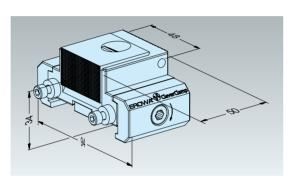
EROWA CleverClamp System

Pull down clamping elements

ER-099292 Pull Down Slide Multi Flat CleverClamp Steel, hardened, width 48mm, height 34mm, clamping Version and stop sides smooth. Pull-down element for clamping jobs with high clamping Application forces. Surface: smooth. Ideal for two-side machining and for clamping workpieces with machined surfaces. On a CleverClamp rail. Mounting Important Suitable for single or multiple fixtures. Up to 28kN max. at a torque of 40Nm max. Clamping force



ER-099298	Pull Down Slide Multi Grip CleverClamp
	60
Version	Steel, hardened, width 48mm, height 34mm, clamping and stop sides with grip contours.
Application	Pull-down element for clamping jobs with high clamping forces. Surface with grip contours for additional purchase
Mounting	On CleverClamp rail.
Important	Suitable for single or multiple fixtures.
Clamping force	Up to 28kN max. with a torque of 40Nm max.
Clamping stroke	Up to 4.1mm.

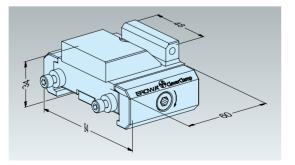


EROWA CleverClamp System

Up to 4.1mm.

Linear clamping elements

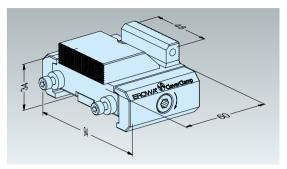
ER-099285	Linear Slide Multi Flat CleverClamp
Version	Steel, hardened, width 48mm, height 34mm, clamping and stop sides smooth.
Application	For the linear clamping of workpieces with machined surfaces.
Mounting	On CleverClamp rail.
Important	Modularly compatible with all linear jaws. Suitable for single and multiple fixtures.
Clamping force	Up to 16kN max. with a torque of 40Nm max.
Clamping	Up to 5mm.



EROWA CleverClamp System

Linear clamping elements

ER-099286	Linear Slide Multi Grip CleverClamp
	64 0
Version	Steel, hardened, width 48mm, height 34mm, clamping and stop sides with grip contours.
Application	Linear clamping with grip contours for additional purchase.
Mountaing	On CleverClamp rail.
Important	Modularly compatible with all linear jaws. Suitable for single and multiple fixtures.
Clamping force	Up to 16kN max. with a torque of 40Nm max.
Clamping stroke	Up to 5mm.



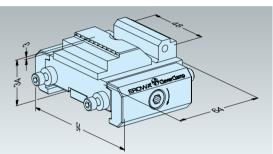


stroke

Clamping

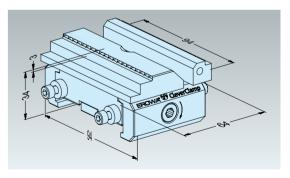
stroke

Up to 5mm.



	Cieverciamp
Version	Steel, hardened, width 94mm, height 34mm, clamping and stop sides with stamp contours.
Application	Ideal for clamping blanks at a minimum clamping height of 3mm. Secure grip thanks to stamp technology for direct stamping. Can also be used for two-side machining.
Mounting	On CleverClamp rail.
Important	Modularly compatible with all linear jaws. Suitable for single and multiple fixtures.
Clamping force	Up to 16kN max. with a torque of 40Nm max.

Linear Slide Multi Stamp Wide



Linear clamping elements

ER-099276 Linear Slide 5X Stamp CleverClamp 4

Steel, hardened, width 48mm, height 49mm, clamping Version

side with stamp contours.

Optimised machine spindle accessibility for 5-axis applica-Application tions. Ideal for clamping blanks at a minimum clamping

height of 3mm. Secure grip thanks to stamp technology for direct stamping.

EROWA CleverClamp System

Mounting On CleverClamp rail

Modularly compatible with all linear jaws. Can be used for **Important**

single and multiple fixtures.

Clamping Up to 16kN max, with a torque of 40Nm max.

force

Clamping stroke

Version

Up to 5mm.



ER-099275 Linear Slide 5X Stamp Wide CleverClamp

Steel, hardened, width 94mm, height 49mm, clamping

side with stamp contours.

Optimised machine spindle accessibility for 5-axis applica-Application tions. Ideal for clamping blanks at a minimum clamping

> height of 3mm. Secure grip thanks to stamp technology for direct stamping.

Mounting On CleverClamp rail.

Important Modularly compatible with all linear jaws. Can be used for

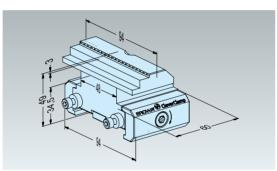
single and multiple fixtures.

Clamping Up to 16kN max. with a torque of 40Nm max.

force

Up to 5mm. Clamping

stroke



EROWA CleverClamp System

Stop elements

	CieverCiamp
Version	Steel, hardened, width 48mm, he sides; one smooth, one with grip

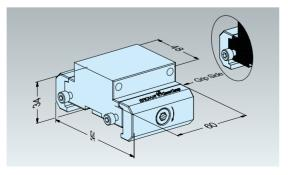
eight 34mm; two stop p contours.

Stop element in the modular CleverClamp system. Smooth stop side for workpieces with a machined surface, grip

side for additional purchase.

On CleverClamp rail. Mounting

ER-099272 Stop Flat/Grip



EROWA CleverClamp System

Stop elements

CleverClamp







Steel, hardened, width 48mm, height 34mm, with stamp Version

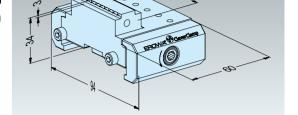
> Stop element in the modular CleverClamp system. Stop element with stamp contours, ideal in combination with stamp clamping elements for clamping blanks at a

mimimum clamping height of 3mm.

Mounting On CleverClamp rail.

Application

ER-099269 Stop Multi Stamp



Stop Multi Stamp Wide CleverClamp





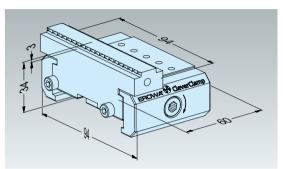
Steel, hardened, width 94mm, height 34mm, with stamp Version

countours.

Stop element in the modular CleverClamp system. Stop Application element with stamp contours, ideal in combination with stamp clamping elements for clamping blanks at a

minimum clamping height of 3mm.

On CleverClamp rails. Mounting



Stop 5X Stamp CleverClamp ER-099263



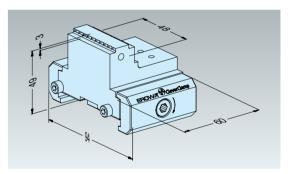


Version Steel, hardened, width 48mm, height 49 mm, with stamp

Stop element in the modular CleverClamp system. Stop Application element with better machine spindle accessiblity for 5-axis applications. With stamp contours, ideal in combination with stamp clamping elements for clamping blanks at a

minimum clamping height of 3mm.

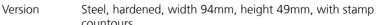
Mounting On CleverClamp rail.



Stop 5X Stamp Wide CleverClamp





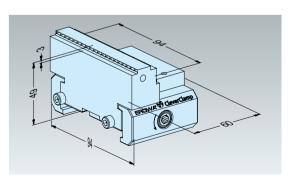


Application Stop element in the modular CleverClamp system. Stop

element with better machine spindle accessibility for 5-axis applications. With stamp countours, ideal in combination with stamp clamping elements for clamping blanks at a minimum clamping height of 3mm.

On CleverClamp rail.

Mounting



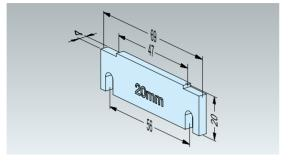


EROWA CleverClamp System

Accessories / Parallel supports

ER-099204 Support 20 CleverClamp

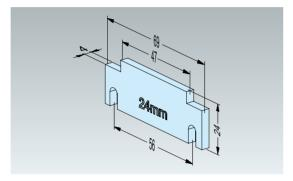
Version Steel, hardened, width 47mm, height 20mm Application Ground support for setting the workpiece clamping height between the CleverClamp clamping and stop elements.



Support 24 CleverClamp ER-099206 Version

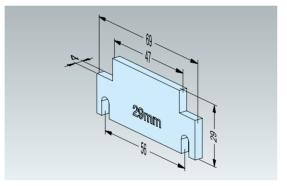
Application

Steel, hardened, width 47mm, height 24mm. Ground support for setting the workpiece clamping height between the CleverClamp clamping and stop elements.



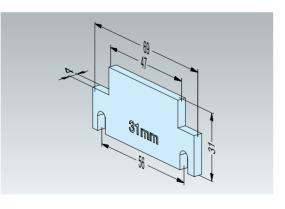
ER-099227 Support 29 CleverClamp **4**

Steel, hardened, width 47mm, height 29mm. Version Ground support for setting the workpiece clamping height Application between the CleverClamp clamping and stop elements.



ER-099228	Support 31 CleverClamp	
		4

Version Steel, hardened, width 47mm, height 31mm. Ground support for setting the workpiece clamping height Application between the CleverClamp clamping and stop elements.

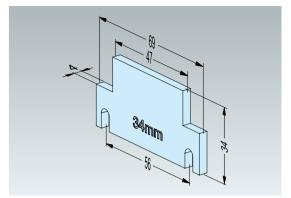


ER-099229 Support 34 CleverClamp

Version Steel, hardened, width 47mm, height 34mm Application Ground support for setting the workpiece clamping height

between the CleverClamp clamping and stop elements. Supports of the 34, 39, 44 and 46 heights can only be Important used in combination with the 5-axis clamping and stop

elements.



Support 39 CleverClamp ER-099230

Version

Version

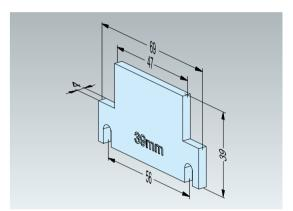
Steel, hardened, width 47mm, height 39mm.

Ground support for setting the workpiece clamping height

Application between the CleverClamp clamping and stop element. Important Supports of the heights 34, 39, 44 and 46 can only be

used in combination with the 5-axis clamping and stop

elements.



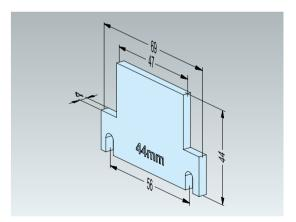
Support 44 CleverClamp ER-099231

Steel, hardened, width 47mm, height 44mm. Version

Ground surface for setting the workpiece clamping height Application between the CleverClamp clamping and stop elements. Supports of the heights 34,39, 44 and 46 can only be Important

used in combination with the 5-axis clamping and stop

elements.

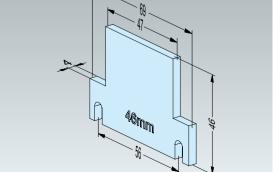


Support 46 CleverClamp ER-099232

Steel, hardened, width 47mm, height 46mm Ground support for setting the workpiece clamping height Application

between the CleverClamp clamping and stop elements. Supports of the heights 34, 39, 44 and 46 can only be Important used in combination with the 5-axis clamping and stop

elements.





EROWA CleverClamp System

Accessories / Parallel supports wide

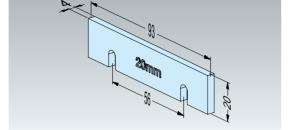
ER-099233 Support 20 Wide CleverClamp





Steel, hardened, width 93mm, height 20mm. Version Application

Ground support for setting the workpiece clamping height between the CleverClamp clamping and stop elements.

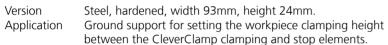


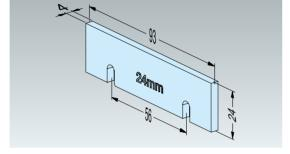
Support 24 Wide ER-099234 CleverClamp











ER-099235 Support 29 Wide CleverClamp

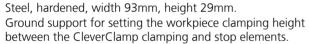
Version

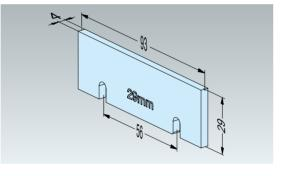
Application











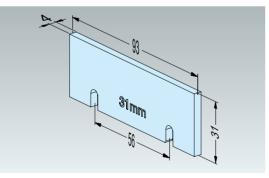
Support 31 Wide ER-099236







Steel, hardened, width 93mm, height 31mm. Version Ground support for setting the workpiece clamping height Application between the CleverClamp clamping and stop elements.



Support 34 Wide CleverClamp ER-099237



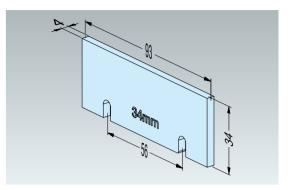


Steel, hardened, width 93mm, height 34mm Version

Ground support for setting the workpiece clamping height Application

between the CleverClamp clamping and stop elements. Supports with the heights 34, 39, 44 and 46 can only be Important used in combination with the 5-axis clamping and stop

elements.



Support 39 Wide CleverClamp ER-099238

Important

Version

Version

Application

Application





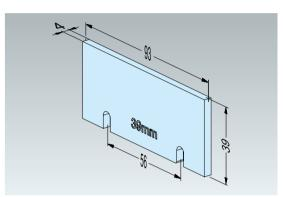




Version Steel, hardened, width 93mm, height 39mm, Application

Ground support for setting the workpiece clamping height between the CleverClamp clamping and stop elements.

Supports with the heights 34, 39, 44 and 46 can only be used with the 5-axis clamping and stop elements.



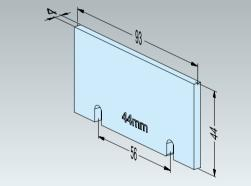
Support 44 Wide CleverClamp ER-099239



Steel, hardened, width 93mm, height 44mm Ground support for setting the workpiece clamping height

between the CleverClamp clamping and stop elements. Supports with the heights 34, 39, 44 and 46 can only be Important used in combination with the 5-axis clamping and stop

elements.



Support 46 Wide CleverClamp

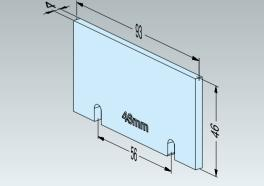


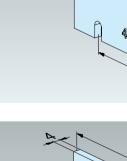


Steel, hardened, width 93mm, height 46mm. Ground support for setting the workpiece clamping height

between the CleverClamp clamping and stop elements. Supports of the heights 34, 39, 44 and 46 can only be Important used in combination with the 5-axis clamping and stop

elements.





EROWA CleverClamp System

Accessories

ER-099243 Elevation for rail H60 CleverClamp



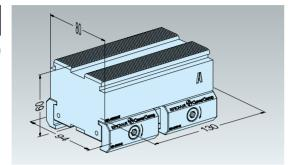




Application CleverClamp 5-axis elevation - enables optimal machine

spindle accessibility in 5-axis applications.

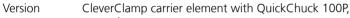
On CleverClamp rail Mounting



Quick Chuck 100 P CleverClamp



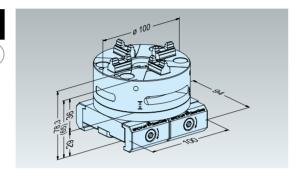




Adapter between CleverClamp and EROWA ITS pallets/ Application

holders.

Mounting On CleverClamp rail.



ER-099241 Support Holder CleverClamp







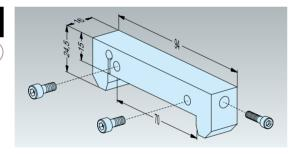
Holder for ground supports used to bridge big clamping Application

distances.

Version

Version

A mill stop can be fitted to the holder additionally. Important



MillStop CleverClamp ER-099201



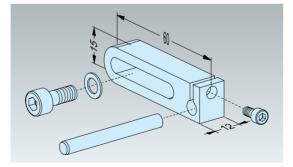


Adjustable stop made of steel. Version

Lateral stop on any CleverClamp clamping or stop Application

Use the bolts supplied to fit it laterally to the CleverClamp Mounting

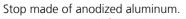
clamping or stop elements of your choice.



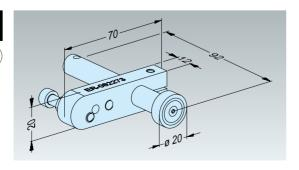
Magnetic stop CleverClamp







Magnetic stop used for positioning workpieces in vises. Application Important Remove the magnetic stop before machining the part.





Use the bolts supplied to fit it to the front of the Clever-

Can be ideally combined for use with the 94mm-width

Place stop jaw behind the clamping or stop element of

Clamp clamping or stop elements of your choice.

wide workpieces.

linear jaws.

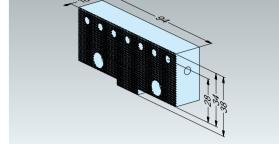
ER-099079 Pull Down Jaw Flat

Mounting

Important

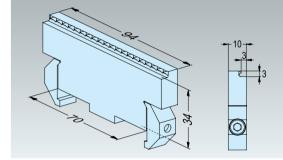
Mounting

Mounting



ER-099195	Stop Jaw Stamp Wide CleverClamp
Version Application	Steel, hardened, width 94mm, height 34mm, with stamping. Widening the stamping stop surface for better grip when clamping wide workpieces at minimum clamping height with stamping

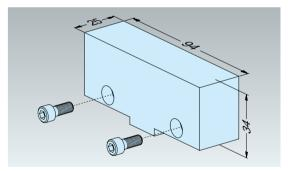
your choice and attach with lateral bolt.



ER-099164	Stop Jaw Soft Wide CleverClamp	
		64
Version	Steel, soft, width 94mm, height 34mm.	

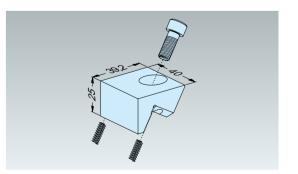


Clamp clamping or stop elements of your choice.



	CleverClaffip
ER-099092	Pull Down Jaw Grip CleverClamp
	64 0
Version Application	Steel, hardened, stop side smooth or with grip contours. ER-099079 : stop side smooth - ideal for clamping work-pieces with machined surfaces. ER-099092 : stop side with grip contours for additional grip.

Can be used on all CleverClamp pull-down clamping



EROWA CleverClamp System

Accessories

ER-099098	Linear Jaw Flat CleverClamp		
ER-099099	Linear Jaw Grip CleverClamp		
		-	44



Steel, hardened, width 48mm, stop side smooth or with Version

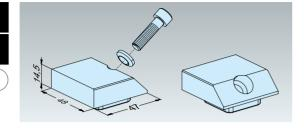
grip contours.

ER-099098: stop side smooth - ideal for clamping work-Application

pieces with machined surfaces.

ER-099099: stop side with grip contours for additional

Can be used on all CleverClamp linear clamping elements. Mounting



ER-099100	Linear Jaw Flat Wide CleverClamp	
ER-099114	Linear Jaw Grip Wide CleverClamp	
		44





Steel, hardened, width 94mm, stop side smooth or with

grip contours.

ER-099100: stop side smooth - ideal for clamping work-Application

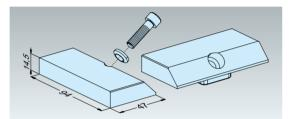
pieces with machined surfaces.

ER-099114: stop side with grip contours for additional

Version

Version

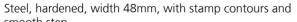
Can be used on all CleverClamp linear clamping elements. Mounting



ER-099119 Linear Jaw Stamp CleverClamp



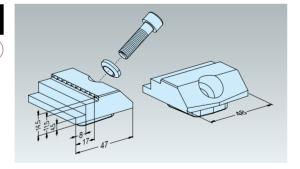




Ideal for clamping blanks at the minimum clamping height Application

of 3mm and parts with angle error.

Mounting Can be used on all CleverClamp linear clamping elements.



Linear Jaw Stamp Wide CleverClamp



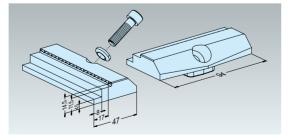




Version Steel, hardened, width 94mm, with stamp contours. Ideal for clamping blanks at the minimum clamping height Application

of 3mm and parts with angle error.

Can be used on all CleverClamp linear clamping elements. Mounting



EROWA CleverClamp System

Accessories

ER-099123 Linear Jaw Soft CleverClamp

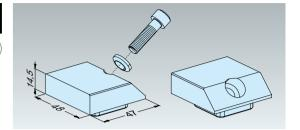




Steel, soft, width 48mm. Version

To produce jaws with contours of your choice. Appliacation

Can be used on all CleverClamp linear clamping elements. Mounting



R-099126	Linear Jaw Soft Wide
	ClayerClamp

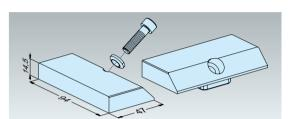




Steel, soft, width 94mm.

To produce jaws with contours of your choice. Application

Can be used on all CleverClamp linear clamping elements. Mounting



ER-099313 EWIS™ Chip Set CleverClamp

Version

Mounting





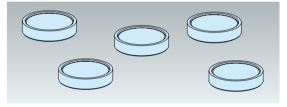
EWIS Rapid chip with 5 ø14 chip holders. Version

For the identification of individual parts when using Clever-Application

Clamp rails as a recurring machining fixture in combination with the EROWA Manufacturing Control and EROWA

JMS® Pro Process Control Systems. Chips have to be glued on (ref. instruction manual of the

relevant CleverClamp rails).





Version

Version

Application

CLEVERCLAMP 35

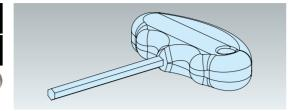
EROWA CleverClamp System

Operation tools

ER-007769 Hexagon socket head wrench SW 6 with grip, PB 207 ER-007770 Hexagon socket head wrench SW 8 with grip, PB 207



Steel, hardened, with plastic handle, key size 8.



Torque wrench Tohnichi 10 - 50 Nm ER-052602

to self centering vise 100/150/200



Version Torque wrench, 10-50 Nm.



ER-099312 Brush CleverClamp





Brass-wire brush. Recommended for cleaning the teeth of the CleverClamp

Hex bit 3/8" extra long CleverClamp



Steel, hardened, hex size 10.

Application

To fit the M12 bollts in the attachment boreholes of the

CleverClamp rails.



EROWA CleverClamp System

Spare parts

EK-099 199	CleverClamp
/ersion	Ruler with scale, aluminum, underside magnetic, length

Application On CleverClamp rail 320 to cover the attachment boreholes and for the simple, repeatably accurate positioning

of the CleverClamp clamping and stop elements.



EROWA CleverClamp System

Spare parts

ER-099157 Ruler 398 (Ruler length 398)

CleverClamp









Ruler with scale, aluminum, underside magnetic, length Version


On CleverClamp rail 398 to cover the attachment bore-Application

holes and for the simple, repeatably accurate positioning of the CleverClamp clamping and stop elements.

ER-099132 Claw 50L CleverClamp ER-099134 Claw 50R



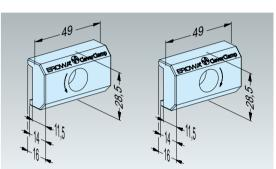




ER-099134: steel, hardened, length 50, with right-hand

Attachment claw for CleverClamp elements on Application

CleverClamp rails.



ER-099137	Claw 60L CleverClamp	
ER-099141	Claw 60R CleverClamp	





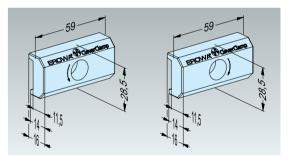
ER-099137: steel, hardened, length 60, with left-hand Version

Application

ER-099141: steel, hardened, length 60, with right-hand

Attachment claw for CleverClamp elements on

CleverClamp rails.





ER-099654 Replacement kit linear and stop element CleverClamp				
		40	4	



Spare parts for CleverClamp linear and stop elements. Version

The next step

Important things need to be planned. And your next step is certainly among the important things. For it is your start into a new, efficient era. We are pleased to be with you on the way. As consultants, in practice. For you to know at all times what you're engaging in. The next EROWA branch office is not far – **take the step.**





USA

EROWA Technology, Inc.
North American Headquarters
2535 South Clearbrook Drive
Arlington Heights, IL 60005
USA
Phone 847 290 0295
Fax 847 290 0298
e-mail: info@erowa.com
www.erowa.com

Italy

EROWA Tecnologie S.r.l. Strada Statale 24 km 16,200 IT-10091 Alpignano (TO) Italia Phone 011 9664873 Fax 011 9664875 info@erowa.it

Singapore

EROWA (South East Asia) Pte. Ltd. CSE Global Building No.2 Ubi View, #03-03 Singapore 408556 Singapore Phone 65 6547 4339 Fax 65 6547 4249 sales.singapore@erowa.com

Japan

EROWA Nippon Ltd.
Shiba Shimizu Bldg.
2-3-11 Shiba Daimon, Minato-ku
105-0012 Tokyo
Japan
Phone 03 3437 0331
Fax 03 3437 0353
info@erowa.co.jp
www.erowa.co.jp

Switzerland

EROWA AG Knutwilerstrasse 3 CH-6233 Büron Schweiz Phone 041 935 11 11 Fax 041 935 12 13 info@erowa.com

France

EROWA Distribution France Sàrl PAE Les Glaisins 12, rue du Bulloz FR-74940 Annecy-le-Vieux France Phone 4 50 64 03 96 Fax 4 50 64 03 49 info@erowa.tm.fr

Spain

EROWA Technology Ibérica S.L. c/ Avda. Cornellá, 142 7º 3ª ext. E-08950 Esplugues de Llobregat - Barcelona España Phone 093 265 51 77 Fax 093 244 03 14 erowa.iberica.info@erowa.com

China

EROWA Technology (Shanghai) Co., Ltd. G/F, No. 24 Factory Building House 69 Gui Qing Road (Caohejing Hi-tech Park) Shanghai 200233, PRC China Phone 021 6485 5028 Fax 021 6485 0119 info@erowa.cn

Germany

EROWA System Technologien GmbH Gewerbepark Schwadermühle Rossendorferstrasse 1 DE-90556 Cadolzburg b. Nbg. Deutschland Phone 09103 7900-0 Fax 09103 7900-10 info@erowa.de

Scandinavia

EROWA Technology Scandinavia A/S Fasanvej 2 DK-5863 Ferritslev Fyn Denmark Phone 65 98 26 00 Fax 65 98 26 06 info@erowa.com

Eastern Europe

EROWA Technology Sp. z o.o.
Eastern Europe
ul. Spółdzielcza 37-39
55-080 Kąty Wrocławskie
Poland
Phone 71 363 5650
Fax 71 363 4970
info@erowa.com.pl
www.erowa.com

India

EROWA Technology (India) Private Limited No: 6-3-1191/6, Brij Tarang Building Unit No-3F, 3rd Floor, Greenlands, Begumpet, Hyderabad 500 016 (Andhra Pradesh) India Phone 040 4013 3639 Fax 040 4013 3630 salesindia@erowa.com